The Future of Fixed Income is anything but Fixed!

Claire Cullen, CFA, ACMA J.P. Morgan Asset Management



3 numbers to keep in mind



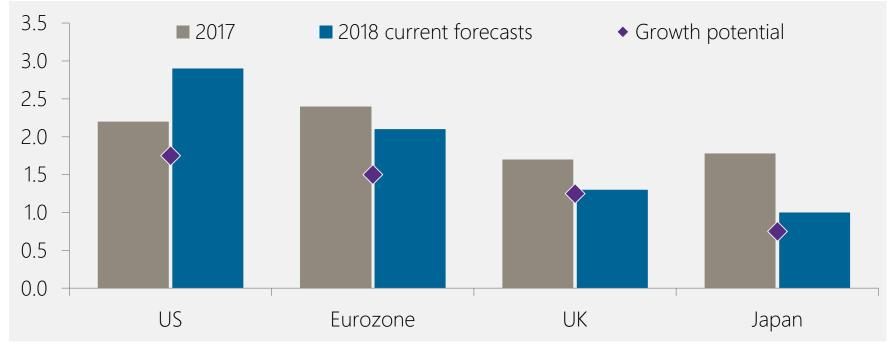
Source: Bloomberg. 10 Year Irish Sovereign Bond. Return data from 1988-26 Sept 2018. Duration as of Sept 26 2018. Yield as of Sept 26 2018. Past performance is not a reliable indicator of current and future results.



Present



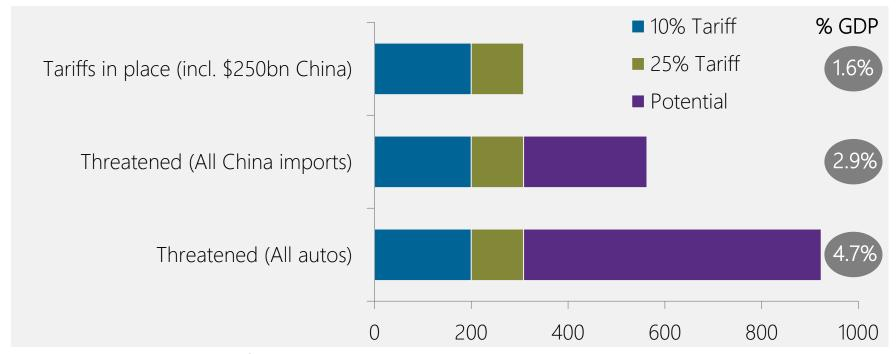
Growth above trend but there is a divergence across markets



Source: Bloomberg, J.P. Morgan Asset Management. As at 13 September 2018. Forecasts are Bloomberg consensus, potential growth based on J.P. Morgan Asset Management estimates. Opinions, estimates, forecasts, projections and statements of financial market trends that are based on current market conditions constitute our judgment and are subject to change without notice. There can be no guarantee they will be met.



A further escalation of tariffs could pose risks to growth



Source: J.P. Morgan Asset Management. As at September 27th 2018. Opinions, estimates, forecasts, projections and statements of financial market trends that are based on current market conditions constitute our judgment and are subject to change without notice. There can be no guarantee they will be met.



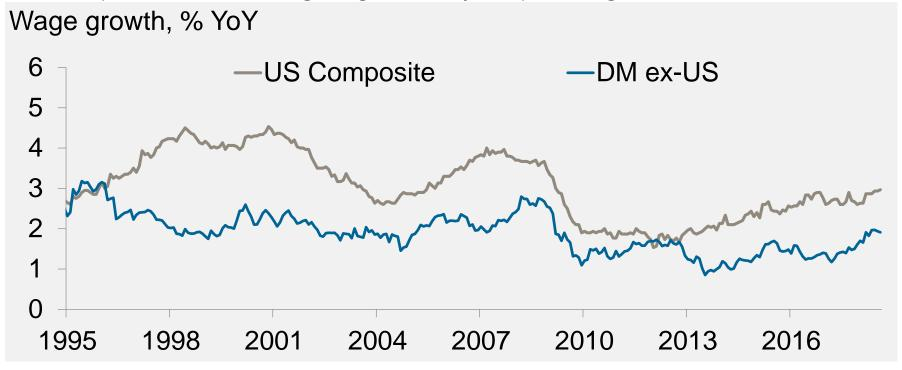
Inflation is soft outside of the US but picking up



Source: Bloomberg, J.P. Morgan Asset Management. As at 31 July 2018



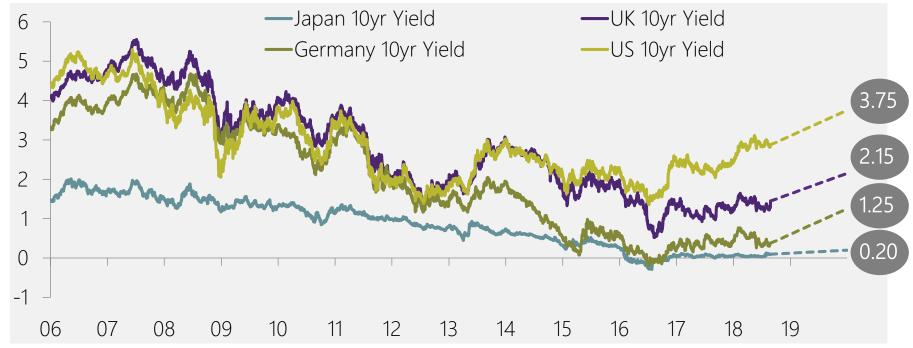
Developed market wages gradually improving



Source: Atlanta Fed, Bureau of Labor Statistics, Bloomberg, J.P. Morgan Asset Management. As at 31 August 2018.



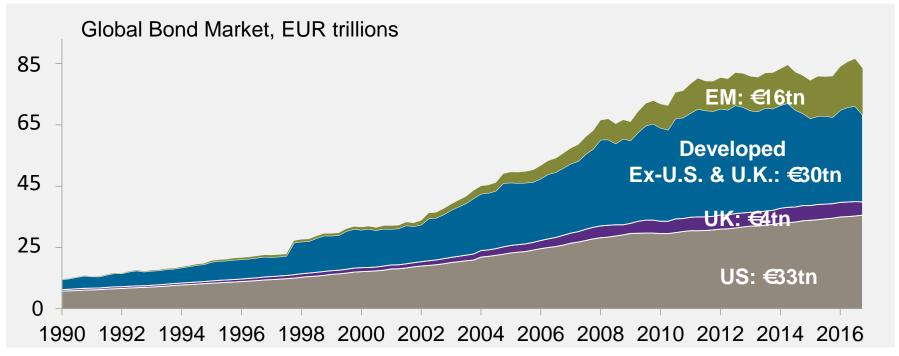
Are we at an inflection point?



Source: Bloomberg to August 31st 2018, J.P. Morgan Asset Management end of 2019 estimate. Opinions, estimates, forecasts, projections and statements of financial market trends that are based on current market conditions constitute our judgment and are subject to change without notice. There can be no quarantee they will be met.



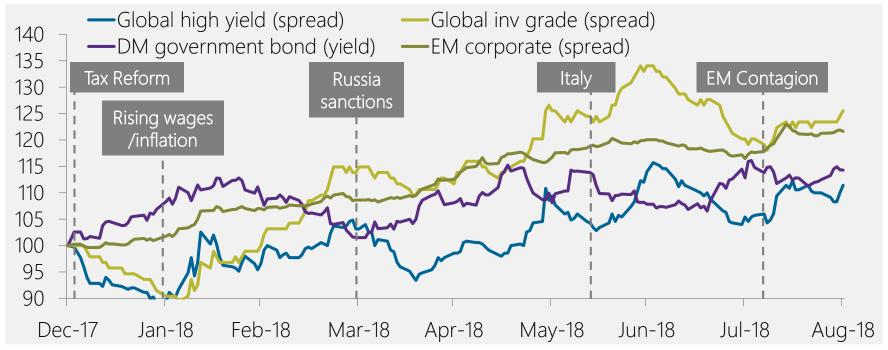
The opportunity set continues to expand



Source: Barclays Capital, BIS, FactSet, J.P. Morgan Asset Management. Data from 31 March 1990 to 31 December 2016.



Fixed income markets have seen volatility this year



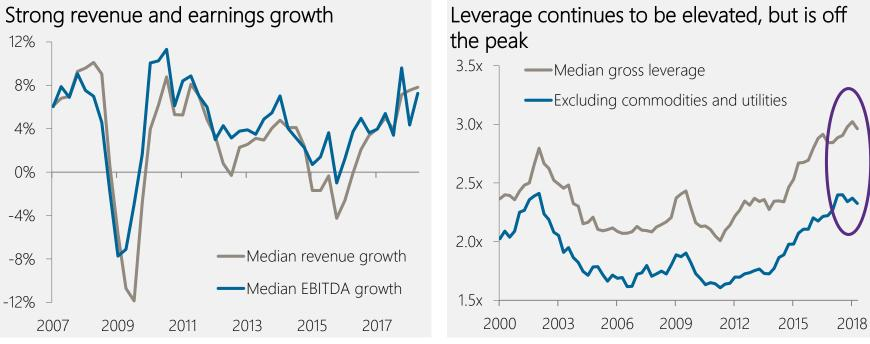
Source: Bloomberg. Chart data from 29 December 2017 to 31 August 2018. Global high yield, global investment grade and EM corporates are shown by spread (bps); DM government bonds shown by yield. Rebased to 100 as at 29 December 2017.



Future



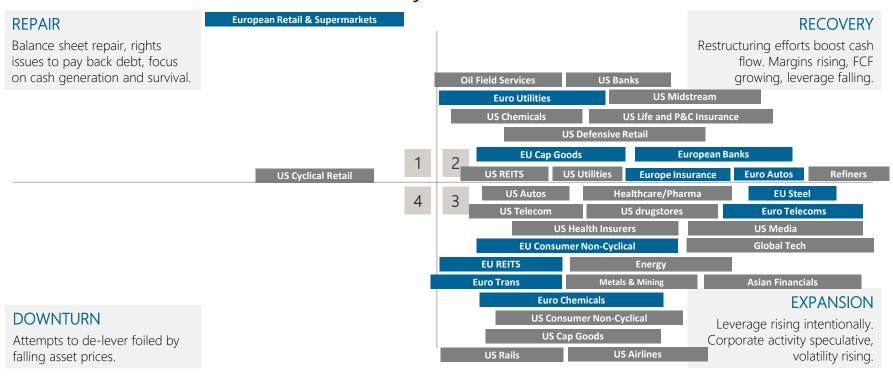
US investment grade: Operating trends remain strong and seeing some balance sheet improvements but remain cautious



Source: Bank of America Merrill Lynch. Data is ex-financials (except where otherwise noted) and the median of each metric in each period. As of 2Q18 filings.



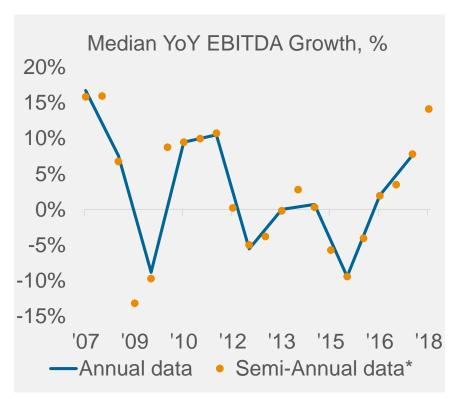
Where are we in the business cycle?

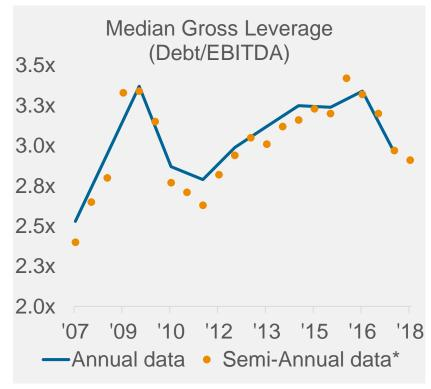


Source: J.P. Morgan Asset Management as of September 2018. Debt clock over time chart calculated using nominal count of industries in each category. The securities above are shown for illustrative purposes only. Their inclusion should not be interpreted as a recommendation to buy or sell.



European credit fundamentals continue to improve

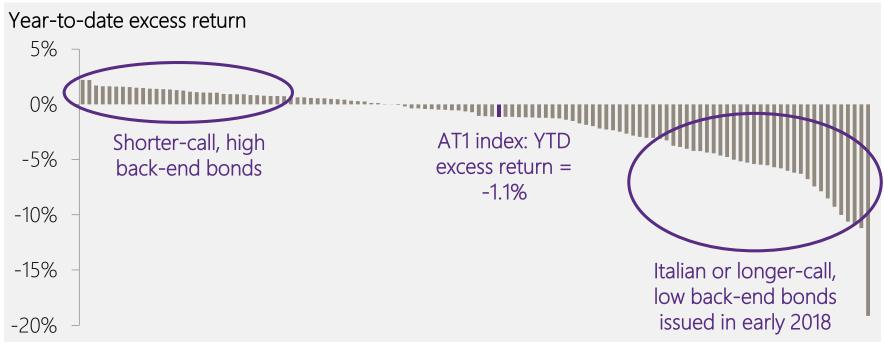






Source: J.P. Morgan Asset Management, Bloomberg, Moody's, as of 2Q 2018 filings. *Semi-annual data includes companies reporting either quarterly or semi-annually in June. Semi-annual filings for 2018 include 128 out of 193 companies in the universe, approximately 66% of the universe. Excludes REITs and regulated utilities

Continue to like selective European subordinated financials



Source: Barclays POINT. Data from Jan 1 2018 to 7 September 2018. Excess return is return over the Barclays AT1 index.. Past performance is not a reliable indicator of current and future results.



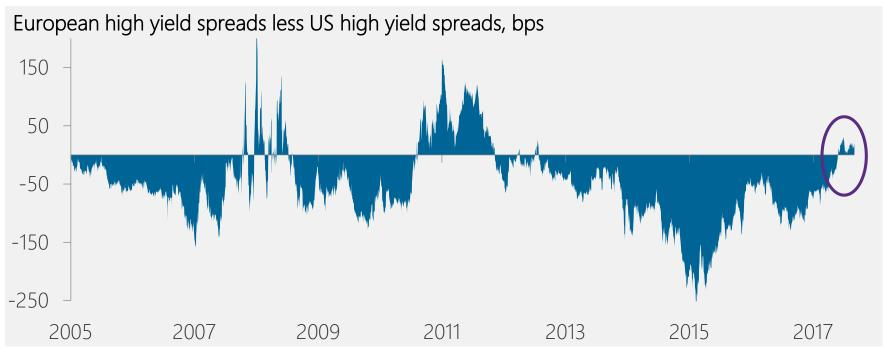
HY fundamentals in the US remain strong...

Revenues	+12.8% Year on Year	Increasing
Coverage Ratios	3.9 times (LT Avg 3.2)	Increasing •
Net Leverage Ratio	4.1 times (LT Max 7.6)	Decreasing
Default Rates	1.65% (LT Avg 3.67%)	Historic lows

Source: BofAML High Yield Research, 2Q2018 fundamental data is based on a sample of approximately 364 issuers. Adjusted metrics are calculated using adjusted EBITDA which removes the impact of unusual items from earnings including but not limited to non-recurring items, impairments, goodwill, etc. Last updated with preliminary 2Q18 data on September 5, 2018. The above information is shown for illustrative purposes only.



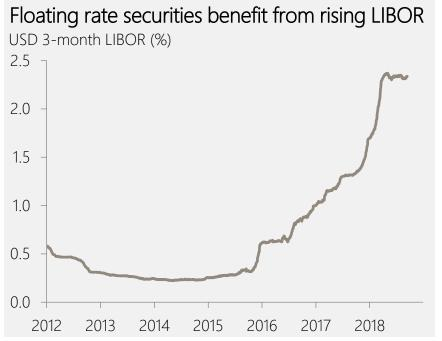
European high yield valuations look increasingly attractive

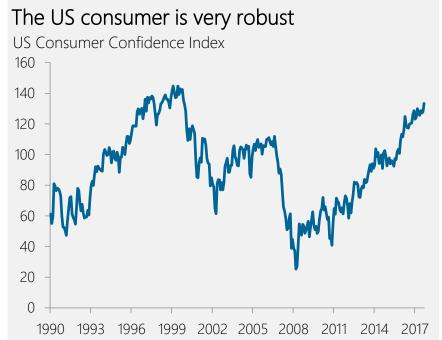


Source: Bloomberg, Bank of America Merrill Lynch. As at 8 August 2018.



Securitised credit can benefit in a rising rate environment

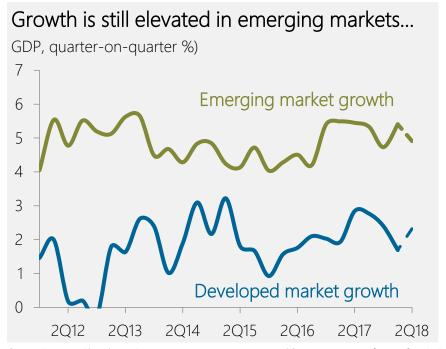


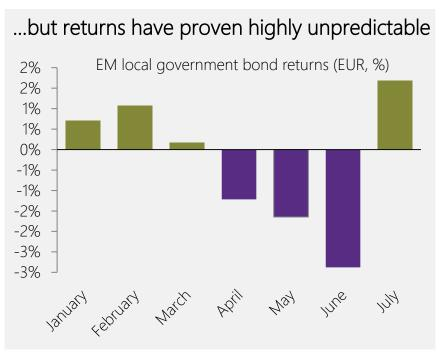


Source: Bloomberg, Conference Board. Left-hand side graph as at 31 August 2018, right-hand side graph as at 14 September 2018



Emerging markets are currently hard to gauge



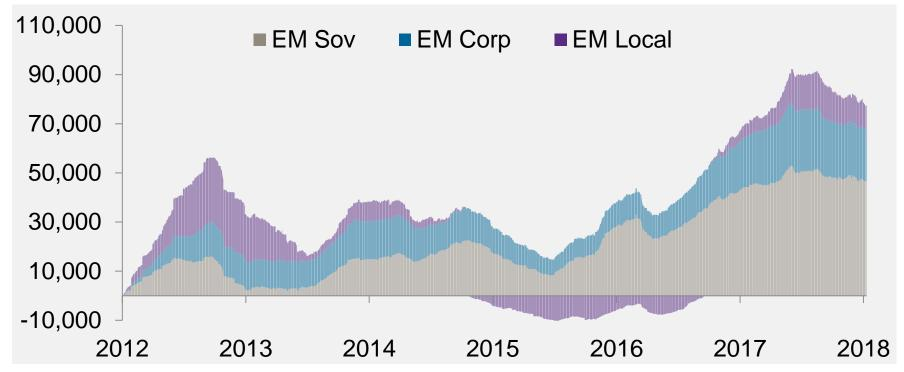


Source: JPMorgan, Bloomberg, J.P.Morgan Asset Management, National Sources, Haver. As of May 28th, 2018. Data for Q1 '18 includes some estimates. Data for Q2 '18 are forecasts from JPMorgan. Aggregates are GDP-weighted. LatAm is ex-Venezuela. Opinions, estimates, forecasts, projections and statements of financial market trends are based on market conditions at the date of the publication, constitute our judgment and are subject to change without notice. There can be no guarantee they will be met. Right hand chart: Source J.P. Morgan Chase & Co. Data as at 31 July 2018.

J.P.Morgan Past performance is not a reliable indicator of current and future results.

Asset Management

Large inflows since post-taper tantrum also pose a risk



Source: J.P. Morgan Asset Management Quantitative Research Group, Bloomberg. As at September 2018. USD millions.



The Future of Fixed Income is... Dynamic & Opportunistic

	Past 30 yrs	Present	Future '18
Ireland 10 year sovereign	7.21% return	7.16 yrs duration	0.46% +yield
CPI	2.13%	0.95%	1.88%
GDP per capita	€16,838	€64,862	€72,343
Size Global Market	€9tr	€86tr	€86tr+
# of Sectors	3	15	15+
Use of derivatives	Limited	Average	Extensive
Style	Buy & Hold	Benchmark driven	Dynamic & Opportunistic

Source: Bloomberg, J.P. Morgan Asset Management, International Monetary Fund, World Economic Outlook Database. Past is from 31 Dec 1988-26 Sept 2018. Present is as of 26 Sept 2018. Future is as per IMF April 2018 outlook for 2023.

Past performance and forecasts are not reliable indicators of current and future results.



Important information

For Professional Clients/ Qualified Investors only – not for Retail use or distribution.

This is a marketing communication and as such the views contained herein are not to be taken as an advice or recommendation to buy or sell any investment or interest thereto. Reliance upon information in this material is at the sole discretion of the reader. Any research in this document has been obtained and may have been acted upon by J.P. Morgan Asset Management for its own purpose. The results of such research are being made available as additional information and do not necessarily reflect the views of J.P. Morgan Asset Management. Any forecasts, figures, opinions, statements of financial market trends or investment techniques and strategies expressed are, unless otherwise stated, J.P. Morgan Asset Management's own at the date of this document. They are considered to be reliable at the time of writing, may not necessarily be all inclusive and are not guaranteed as to accuracy. They may be subject to change without reference or notification to you. It should be noted that the value of investments and the income from them may fluctuate in accordance with market conditions and investors may not get back the full amount invested. Past performance and yield are not a reliable indicator of current and future results. There is no guarantee that any forecast made will come to pass. J.P. Morgan Asset Management is the brand name for the asset management business of JPMorgan Chase & Co. and its affiliates worldwide. To the extent permitted by applicable law, we may record telephone calls and monitor electronic communications to comply with our legal and regulatory obligations and internal policies. Personal data will be collected, stored and processed by J.P. Morgan Asset Management in accordance with our EMEA Privacy Policy www.jpmorgan.com/emea-privacy-policy.

This communication is issued in Europe (excluding UK) by JPMorgan Asset Management (Europe) S.à r.l., 6 route de Trèves, L-2633 Senningerberg, Grand Duchy of Luxembourg, R.C.S. Luxembourg B27900, corporate capital EUR 10.000.000. This communication is issued in the UK by JPMorgan Asset Management (UK) Limited, which is authorised and regulated by the Financial Conduct Authority. Registered in England No. 01161446. Registered address: 25 Bank Street, Canary Wharf, London E14 5JP.

Material ID: 0903c02a823b42ee

